

Market Movement from 22nd Feb 2021 to 27th Feb 2021

- After 9 consecutive green close NY futures closed limit down on Thursday. Before that NY May climbed its new two and half year high to 95.60 on Thursday and return back to limit down so Thursday NY May closed down 591 points from its day's high. After gaining nearly 500 points from last week NY May closed in red and lost 165 points W/W. There was no big reason for trend reversal but correction was due in over bought market condition.
- U.S. Export sale was not bad but somewhat lower than average but it is more than required pace to meet the export target. As till date total commitment is 14.1 million bales while 8.1 million bales already shipped.
- Indian physical rate was highly discounted with huge rise in NY future. At this level MNC and exporters were active in buying. From abroad they received good orders for CCI'S cotton. During last two weeks CCI offload huge quantity of cotton.
- In domestic market there was good buying from local mills also. Mills have good processing margin and wish to continue with huge inventories.
- Rupee got weaker in last two days of the week with strong dollar index.
- All Indian arrivals now around one lakh bales a day.
- Gujarat arrivals still good and remained between 35,000 to 40,000 bales a day.
- Cottonseed rate fell down from 600 to nearly 580 Rs per 20 kgs.
- Indian rupee remained between 72.32 to 73.46 against USD.



GUJCOT TRADE ASSOCIATION WEEKLY REPORT 27-Feb-2021

Global

US Weekly Export Sales

- Net UPLAND sales of 2,47,800 RB for 2020-2021 were up noticeably from the previous week, but down 1 percent from the prior 4-week average. Increases were primarily for China (59,500 RB), Turkey (45,000 RB), Vietnam (44,900 RB, including 1,300 RB switched from South Korea and 200 RB switched from Japan), Pakistan (27,100 RB), and Mexico (21,900 RB).
- For 2021-2022, net UPLAND sales of 40,700 RB resulting in increases for Mexico (61,000 RB), were offset by reductions for China (20,200 RB).
- Exports of 2,92,400 RB were down 6 percent from the previous week and 13 percent from the prior 4-week average. Exports were primarily to China (71,100 RB), Vietnam (66,400 RB), Pakistan (45,100 RB), Bangladesh (28,400 RB), and Turkey (17,700 RB).
- Net sales of PIMA totaling 11,900 RB were _______All Figures in US Running Bale down 18 percent from the previous week and 31 percent from the prior 4-week average. Increases were primarily for China (4,500 RB), Pakistan (2,200 RB), Japan (1,900 RB), Italy (1,500 RB), and Peru (1,200 RB).
- PIMA Exports of 12,200 RB were up 3 percent from the previous week, but down 6 percent from the prior 4-week average. The destinations were primarily to India (5,400 RB), China (2,500 RB), Vietnam (1,600 RB), Peru (1,300 RB), and Bangladesh (500 RB).

US Export Sales	18-Feb-2021			
Marketing Year 2020-21				
Upland Gross Sales	2,48,600			
Cancellation	800			
Net Upland Sales	2,47,800			
PIMA Gross Sales	11,900			
Cancellation	0			
Net PIMA Sales	11,900			
Total Gross Sales	2,60,500			
Total Cancellation	800			
Total Net Sales	2,59,700			
Shipme	nts			
UPLAND	2,92,400			
PIMA	12,200			
Total Shipment	3,04,600			
Marketing Ye	ar 2021-22			
Net Upland Sales	40,700			
Net PIMA Sales	0			
Total Net Sales	40,700			
All Figures in US	Running Bale			



WEEKLY REPORT 27-Feb-2021

Gujarat Spot Rate Weekly Changes								
	Staple Length	Mic.	20-02-2021	27-02-2021	Change	Change (in Per.)		
Variety					w/w	w/w		
Shankar 6	29 mm	3.8	44,950	45,550	600	1.32%		
V-797 13 % Trash		32,700	33,650	950	2.82%			
MCX Spot Rate		21,510	21,890	380	1.74%			
USD-INR Exchange		72.65	73.46	0.81	1.10%			

	Average Rate of Last week							
			Price	Range				
Variety	Staple Length	Mic.	Low	High	Average Of 6 Days			
Shankar 6	29	3.8	45,300	46,000	45,558			
Shankar 6	28.5	3.7	No Quote	No Quote	No Quote			
Shankar 6	28	3.6	No Quote	No Quote	No Quote			
Shankar 6	27	3.2	No Quote	No Quote	No Quote			
Shankar 6	26	3.0	No Quote	No Quote	No Quote			
V-797 13% Trash		33,000	33,750	33,425				
M	MCX Spot Rate			22,110	21,892			
USD	Exchange Rate		72.32	73.46	72.77			

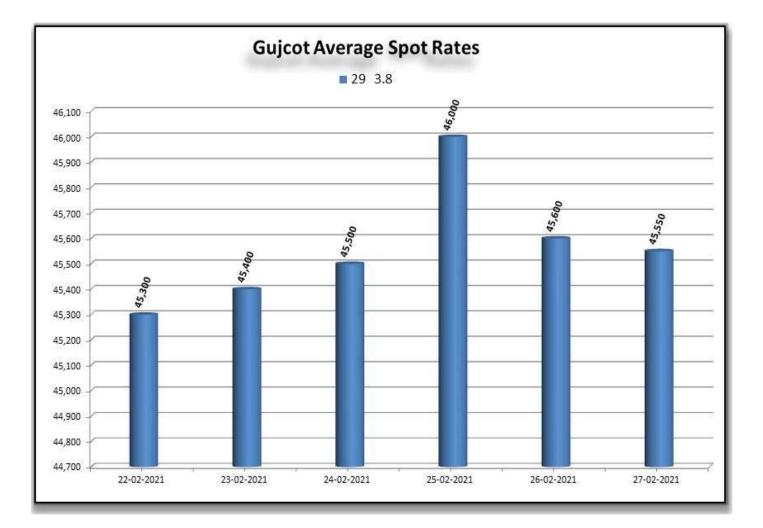
Rate of Last Week						
Date	29 3.8	V-797	MCX Spot Rate	USD-INR Exchange		
22-02-2021	45,300	33,000	21,750	72.50		
23-02-2021	45,400	33,150	21,830	72.45		
24-02-2021	45,500	33,300	21,880	72.32		
25-02-2021	46,000	33,750	22,110	72.41		
26-02-2021	45,600	33,700	21,890	73.46		
27-02-2021	45,550	33,650	21,890	73.46		

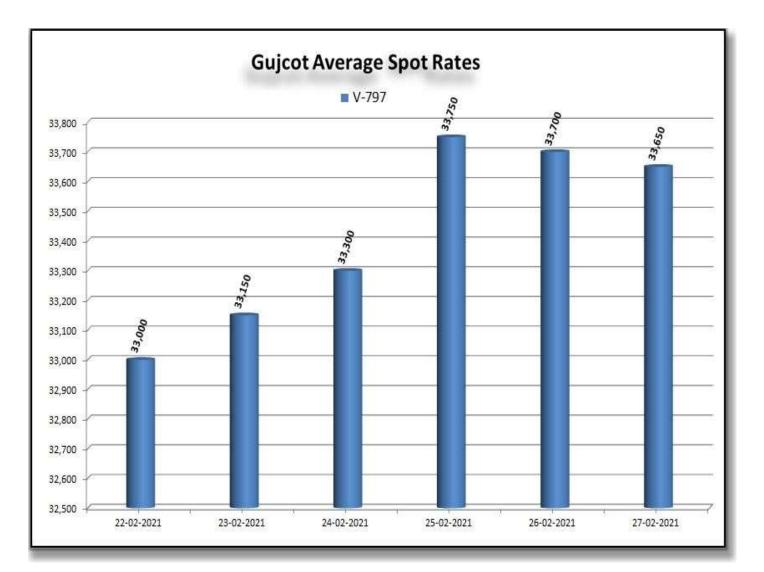


GUJCOT TRADE ASSOCIATION

WEEKLY REPORT

27-Feb-2021



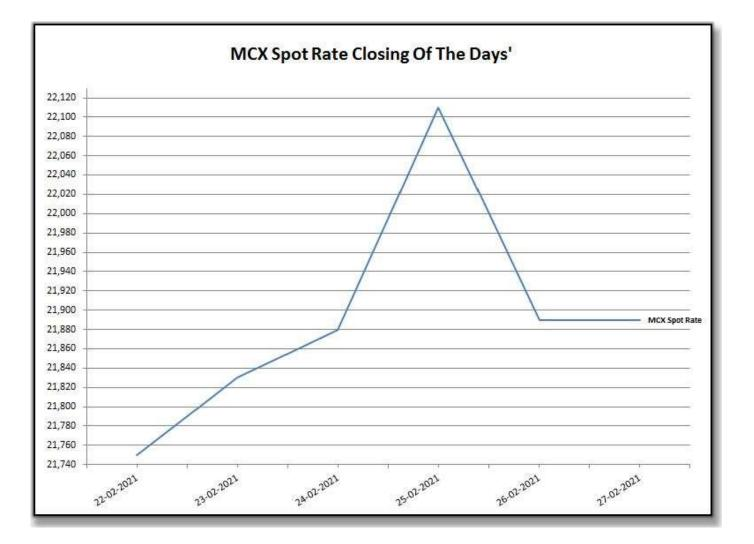


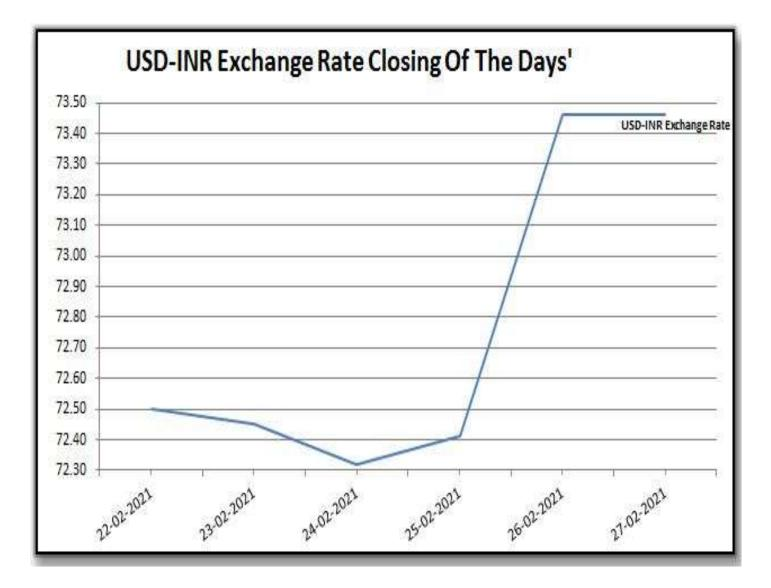


GUJCOT TRADE ASSOCIATION

WEEKLY REPORT 2

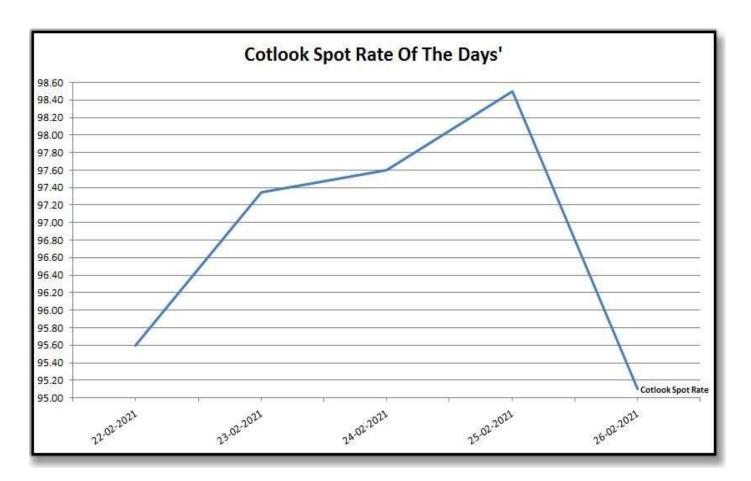
27-Feb-2021

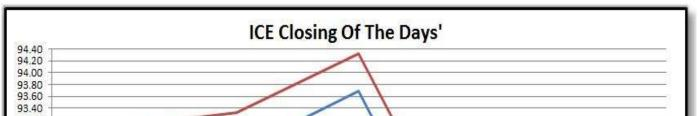




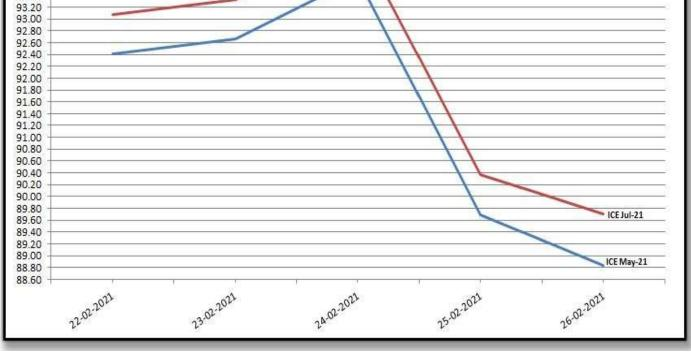
Gujaral

Foreign Indices					
Date	Cotlook	ICE			
	Spot Rate	May-21	Jul-21		
22-02-2021	95.60	92.41	93.08		
23-02-2021	97.35	92.67	93.33		
24-02-2021	97.60	93.69	94.33		
25-02-2021	98.50	89.69	90.37		
26-02-2021	95.10	88.83	89.71		



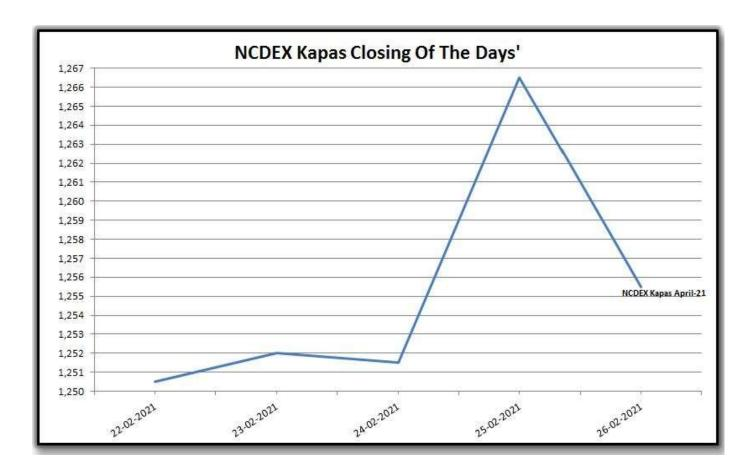


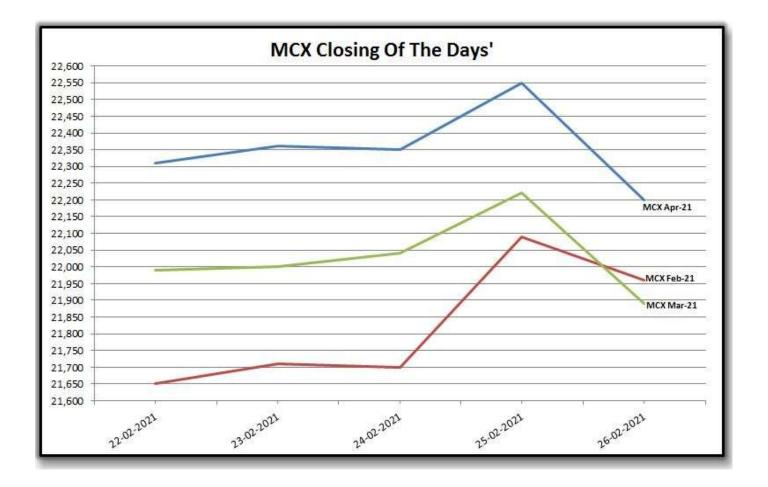
www.gujcot.com





Indian Indices						
Date	NCDEX Kapas	МСХ				
	30-Apr-2021	Feb-21	Mar-21	Apr-21		
22-02-2021	1,250.50	21,650	21,990	22,310		
23-02-2021	1,252.00	21,710	22,000	22,360		
24-02-2021	1,251.50	21,700	22,040	22,350		
25-02-2021	1,266.50	22,090	22,220	22,550		
26-02-2021	1,255.50	21,960	21,890	22,200		





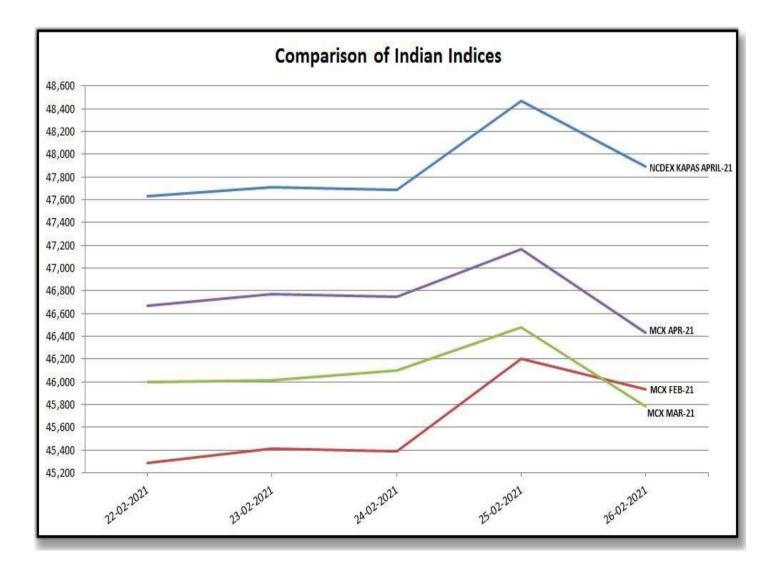
www.gujcot.com



WEEKLY REPORT 27-Feb-2021

Date	NCDEX Kapas	МСХ				
	April	Feb-21	Mar-21	Apr-21		
22-02-2021	47,632	45,285	45,996	46,666		
23-02-2021	47,711	45,411	46,017	46,770		
24-02-2021	47,684	45,390	46,101	46,749		
25-02-2021	48,469	46,206	46,478	47,168		
26-02-2021	47,894	45,934	45,787	46,436		

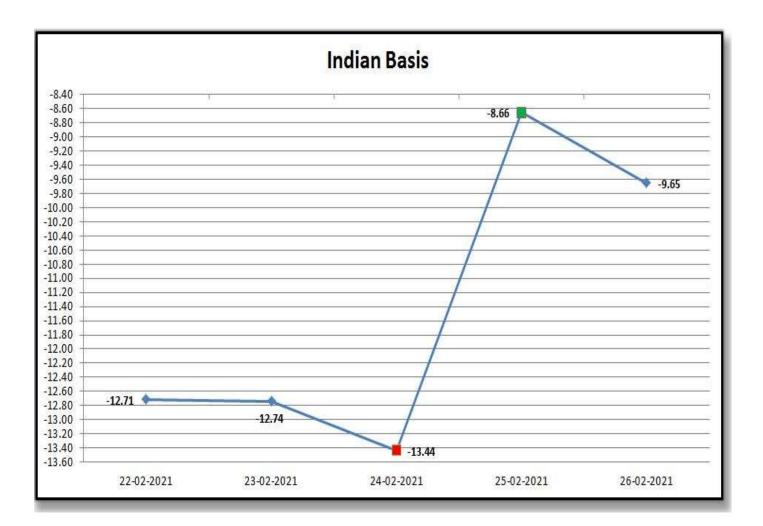
Remark :- For NCDEX Kapas we have taken seed rate 590/20 Kg to convert in Candy.





GUJCOT TRADE ASSOCIATION WEEKLY REPORT 27-Feb-2021

Indian Basis						
DATE	29 MM	USD-INR	CENTS/LB	ICE MAY	BASIS	
22-02-2021	45,300	72.50	79.70	92.41	-12.71	
23-02-2021	45,400	72.45	79.93	92.67	-12.74	
24-02-2021	45,500	72.32	80.25	93.69	-13.44	
25-02-2021	46,000	72.41	81.03	89.69	-8.66	
26-02-2021	45,600	73.46	79.18	88.83	-9.65	





WEEKLY REPORT 27-Feb-2021

IN THE WEEK AHEAD

- Friday at 2:30 p.m. Central Commitments of Traders
- Thursday at 7:30 a.m. Central Export Sales Report
- Thursday at 2:30 p.m. Central Cotton-On-Call

One stop solution for all cotton related reports and information.

Visit <u>https://www.gujcot.com</u>. It's updated every day in real time.

You can view

- Gujarat Daily Spot Rate at 5:30 pm and Historical Data
- Gujarat Latest Pressing Report and Historical Data
- Daily Weather Report
- Cotton Advisory Board Balance sheet and Area, Production, Yield reports from cotton season 1991-1992 to 2017-2018 estimate available from Menu->Reports
- All Historical Gujcot Weekly Reports Menu->Reports
- All India Cotton Sowing data
- Gujarat Cotton Sowing District wise Report
- US Export Sales Report
- US Crop Progress Report
- China Cotton Auction Update
- International Cotton Indices and Spot Rates.
- USDA WASDE Report
- ICE Cotton On Call Report
- And All other National & International reports and upcoming events

Report Sponsors:

Click on Sponsor's Logo to visit Sponsor's Website





Jaydeep Cotton Fibres Pvt. Ltd.

Creating quality is our business...



Report prepared by

Kalpesh Patel

Manager

Gujcot Trade Association